













# LOW & HIGH PRESSURE RELIEF VALVES

**VR Series** 

www.unilok.com





#### **Features**

Compact designed one piece body to reduce space

Low friction bonnets to increase both accuracy and to improve consistency of cracking and reseal pressure

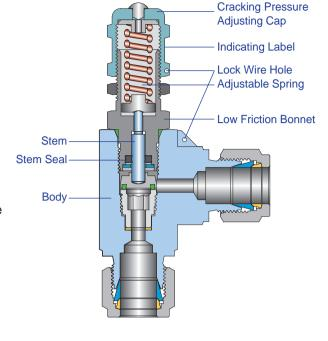
Lock wire to secure a given pressure setting

Identifying color coded springs and labels indicate spring cracking pressure

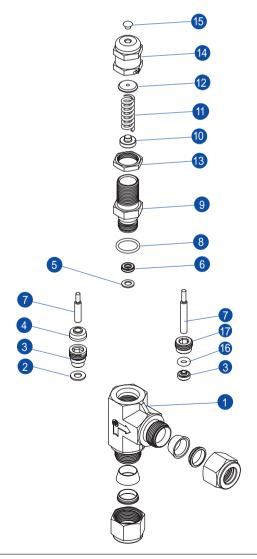
Selective and replaceable springs with narrow pressure ranges

RA3 series - One spring for all set pressure range

RA6 series - 7 Replaceable springs for a variable pressure range



VR3 series 3000psig (207bar) VR6 series 6000psig (413bar)



#### **Materials of Construction**

No.	Description	Materials		
Valve Series		VR3	VR6	
1	Body	316	SSS	
2	Gasket	304SS Teflon coat	-	
3	Seat	316	SSS	
4	Bonded Disc	316	SSS	
5	Washer	316	SSS	
6	Stem Seal	Vit	on	
7	Stem	316	SSS	
8	O-ring	Viton		
9	Bonnet	316SS		
10	Lower Spring Support	316SS		
11	Spring	302SS		
12	Upper Spring Support	316SS		
13	Lock Nut	304SS		
14	Cap	316SS		
15	Plug	316SS		
16	O-ring	- Viton		
17	Insert	-	316SS	

## Cleaning

Uni-Lok relief valves are free from machine oils, loose particles and grease throughout the close cleaning process.

#### **Testing**

Every relief valve is 100% factory tested with nitrogen for cracking and reseal performance.

#### **How To Order**

Uni-Lok VR series relief valves are ordered by part number as shown as below.

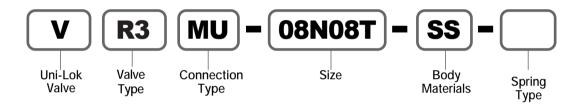
#### **Important Notification**

Proper installation, materials compatibility, operation and maintenance of these valves are the responsibility of the user. The total system design must be taken into consideration to ensure optimal performance and safety.

Uni-Lok relief valves that were not actuated for some time may contain pressure higher than the set pressure.

Cracking pressure is not affected by the outlet pressure.

**Example**: The following part number, **VR3MU-08N08T-SS** is designated for VR3 series low pressure relief valve with 1/2″ male NPT x 1/2″ UniLok tube fitting, 316SS.



	Valve Type				
R3	Low Pressure, 3000psig				
R6	High Pressure, 6000psig				

Connection Type				
U Uni-Lok Tube Fitting				
F Female NPT or ISO7/1(PT				
M Male NPT or ISO7/1(PT				

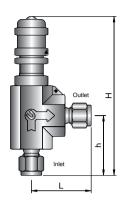
Connection Type							
Fractio	nal(In	ch) <sup>-</sup>	Tube (	1.C	D. Desi	gnation	
Tube	inch	1	1/4		3/8	1/2	
O.D.	mm	1	6.35		9.52	12.70	
Desig	nator		04T		06T	08T	
Metric Tube O.D. Designation							
Tube O.D.	mm		6 8		8	12	
Designator			M06T M08T		M12T		
Pipe Size Designation (NPT or ISO7/1-PT)							
Pipe Size 1		1/4		3/8	1/2		
Designator 04		04	N/R C		06N/R	08N/R	

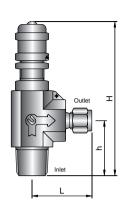
Spring Type				
Design -ator Color		Cracking Pressure (psig)		
	Yellow	350~750		
Р	Purple	750~1500		
0	Orange	1500~2250		
В	Brown	2250~3000		
W	White	3000~4000		
R	Red	4000~5000		
G	Green	5000~6000		

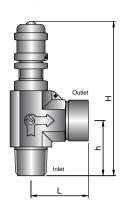
Options are only for VR6 series. VR3 series spring is yellow color and cracking pressure range with 10~250psig.



# **VR** series









### **Ordering Information & Dimensions**

Part Number		End Connection		Orifice	Dimensions (mm)		
		Inlet	Outlet	Office	L	h	Н
	U-04T- 1/4" Uni-Lok U-06T- 3/8" Uni-Lok			39.6	39.6	109.4	
			Uni-Lok	4.8	43.8	43.8	113.6
	U-08T-	1/2" Uni-Lok			46.5	46.5	116.4
	U-M06T-	6mm Uni-Lok			39.6	39.6	109.4
VR3	U-M08T-	8mm Uni-Lok					
or	U-M12T-	12mm Uni-Lok			46.5	46.5	116.4
VR6	MF-04N-	1/4" Male NPT	1/4" Female NPT		32.5	32.5	102.3
	MF-06N-	3/8" Male NPT	3/8" Female NPT		34.5	32.5	
	MF-08N-	1/2" Male NPT	1/2" Female NPT		38.0		
	MU-08N08T-	1/2" Male NPT	/2" Male NPT 1/2" Uni-Lok		40.5 36	36.5	106.3
	MU-08NM12T-	1/2" Male NPT	12mm Uni-Lok		46.5		

# **Specification**

Specification	VR3 series	VR6 Series
Maxium Working Pressure	3000 psig 207 bar	6000 psig 413 bar
Temperature Range	-23 ~ 204°C -10 ~ 400F	
Cracking Pressure Range	10~250 psig 0.7~18 bar	350~6000 psig 25~413 bar

ISO7/1 Tapered Threads (PT) are available for all fractional sizes of VR series valves. Add "R" as a suffix instead of "N"

#### **Reseal Pressure**

Series	T∈ Set Pr	Minimum Resealing Pressure	
	psig	bar	(%)
VR3	10~20	0.7~1.3	50
VKS	175~225	12.0~15.5	90
VR6	100~200	6.8~13.7	50
VICO	850~1000	58.5~68.9	84

Minimum Resealing Pressure - As a percentage of test set pressure

# **Spring Color Coding and Cracking Pressure Range**

Series	Color	Cracking Pressure Range		
		psig	bar	
VR3	Yellow	10~250	0.7~18	
	Yellow	350~750	24~52	
	Purple	750~1500	52~103	
	Orange	1500~2250	103~155	
VR6	Brown	2250~3000	155~206	
	White	3000~4000	206~275	
	Red	4000~5000	275~344	
	Green	5000~6000	344~413	

Dimensions are for reference only and are subject to change without prior notice.

# Uni-Lok corporation















남동공단 114블럭 8롯트 🕈 405-818 전화: 032-433-6601

인천광역시 남동구 고잔동 684-7번지

인천광역시 남동구 고잔동 725-13번지

남동공단 152블럭 12롯트 🕈 405-822

팩스: 032-441-7600

본사 및 제1공장

전화: 032-822-6600

팩스: 032-822-6604

제2공장

#### Headquarters & 1st Factory

152 Block-12 Lot, Namdong Indus-Park, 725-13, Gojan-Dong, Namdong-Gu, Incheon, Korea

Tel: +82-32-821-6673 Fax: +82-32-822-6604

#### 2<sup>nd</sup> Factory

114 Block-8 Lot, Namdong Indus-Park, 684-7, Gojan-Dong, Namdong-Gu, Incheon, Korea

Tel: +82-32-433-6601 Fax: +82-32-441-7600